

SBAB Bank AB (publ) Klas Danielsson April 25, 2018

SBAB!

Q1 in brief

- Continued healthy trend for volume growth during the quarter
 - Total lending increased SEK 8.9 billion to SEK 344.0 billion
 - Total deposits increased SEK 3.4 billion to SEK 115.3 billion
- Net interest income increased to SEK 831 million. Continued strength for metrics such as profitability, credit losses, cost-efficiency and capitalisation. RoE at 13.0%
- Finansinspektionen (Swedish SFA) has proposed to change the method it uses to apply the 25% risk weight floor for Swedish mortgages currently captured through Pillar 2 by replacing it with a capital requirement within the framework of Article 458 of CRR. While Swedish banks' capital ratios will reduce, the buffers their demonstrate to their overall capital requirements in SEKbn will remain unchanged

	2018 Q1	2017 Q1	FY2017
Total lending, SEK bn	344.0	305.1	335.1
Total deposits, SEK bn	115.3	100.0	111.9
Net Interest Income, SEK mn	831	779	3,149
Loan losses, SEK mn	+10	+6	+24
RoE, %	13.0	12.6	12.5
C/I ratio, %	30.0	29.9	30.3
CET1 Capital Ratio, %	31.1	29.9	32.2

Rating	Moody's	S&P's
SBAB		
- Short term funding	P-1	A-1
- Long term funding	A1	А
SCBC		
- Long term funding	Aaa	



BUSINESS DEVELOPMENT.

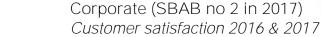
No 3 in 2017, No 1 in 2016

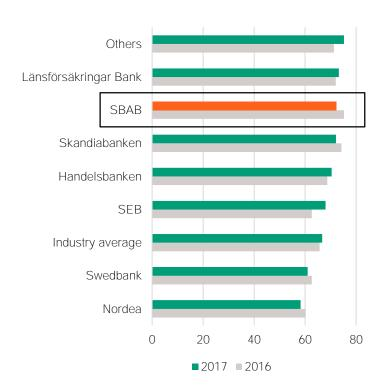
"Sweden's most satisfied residential mortgage customers"

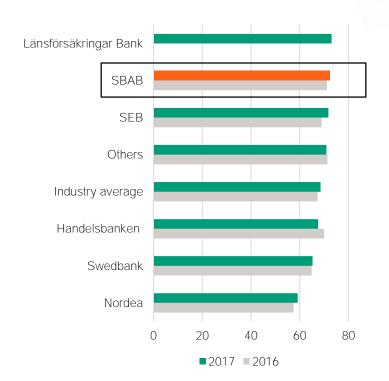


Retail (SBAB no 3 in 2017)

Customer satisfaction 2016 & 2017









Our value proposition



ACCESSIBILITY

Mortgages online and over the phone, seven days a week, covering all circumstances.



Fair prices and appropriate terms and conditions from the start.





CONSIDERATION

Housing specialists who care.



Transparent pricing model

Increased rebates for low LTV:s...

- Lower risk = better price
- No time limited discounts, no negotiation
- Transparency small difference between SBAB's average rates and list rates

...used fully transparently in pricing

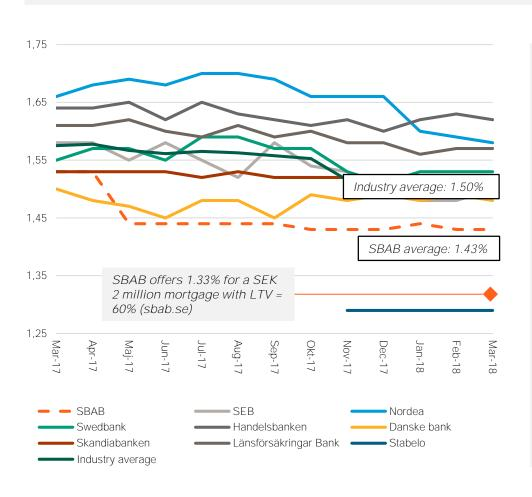
	Residential mortgages			
SBAB	3m	1y	2y	3y
List rate	1.59%	1.59%	1.74%	1.99%
Average rate	1.43%	1.47%	1.63%	1.88%
Difference	0.16%	0.12%	0.11%	0.11%
Larger banks (average)				
List rate	2.01%	2.04%	2.05%	2.06%
Average rate	1.56%	1.58%	1.59%	1.62%
Difference	0.45%	0.47%	0.45%	0.44%

^{*} March 2018



Average mortgage rates

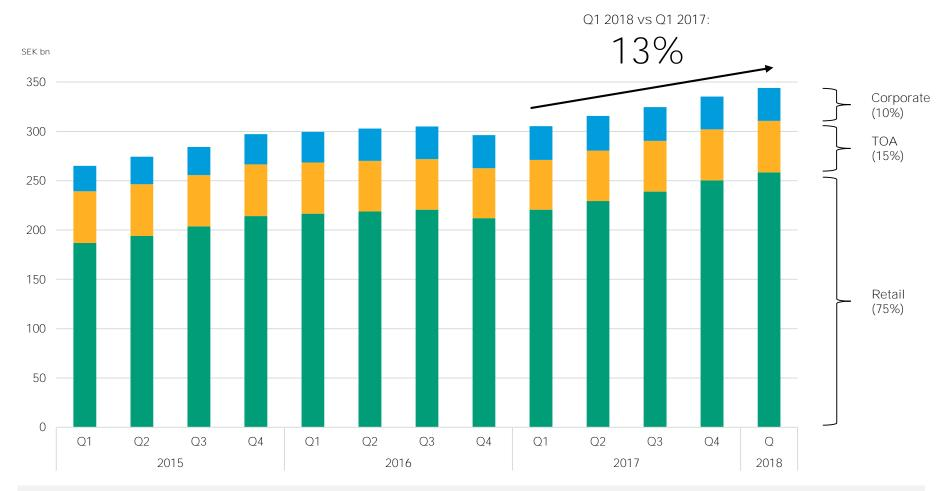
3-month variable rate, actual monthly averages (residential mortgages)



- High margins on 3-month variable rate
- Lower margins on longer maturities
- SBAB lowered the 3-month variable rate in May 2017
- A significant share of customers at the larger banks on list rates (without discounts)
- The majority of customers choose shorter maturities
- Lowering the 3-month variable rate would significantly affect the NII of the larger banks



Lending growth



Approximately SEK 20.5bn of assets transferred from SBAB during 2016 due to option excercised by former partner Sparbanken Öresund (acquired by Swedbank)



Residential mortgages 2017/18

SEK256.3bn

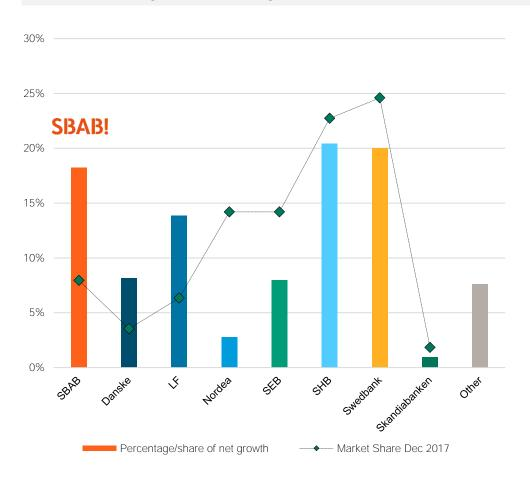
8.06%

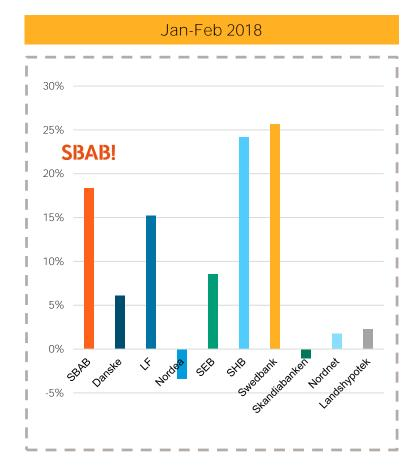




Residential mortgages

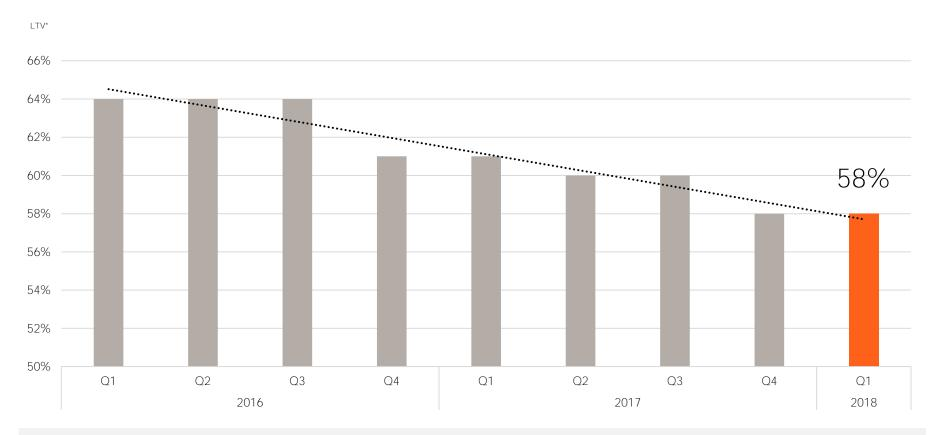
Percentage/share of net growth in the Swedish residential mortgage market for the period Jan-Dec 2017







LTV development (Retail)

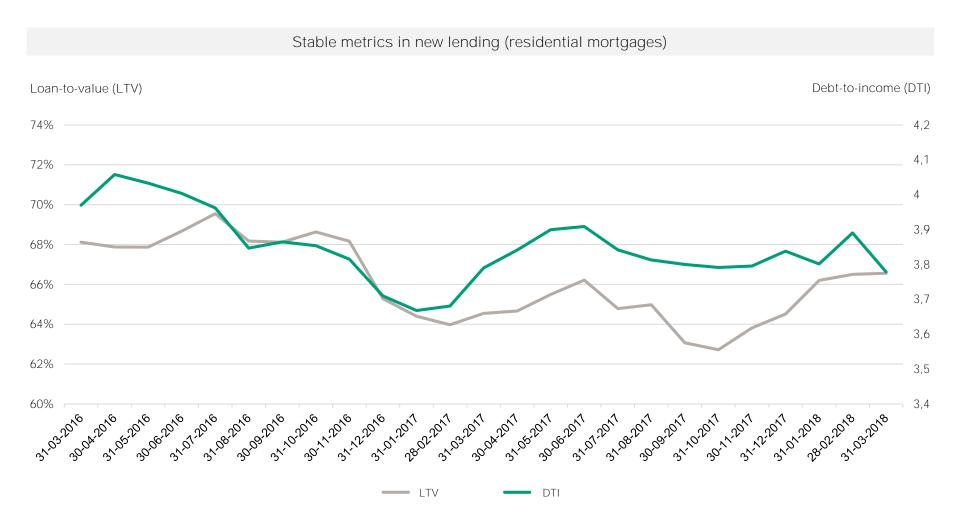


SBAB has gradually imposed stricter underwriting standards during recent years which has improved credit metrics in new lending

^{*}The loan-to-value ratio is defined as the size of a loan in relation to the market value of pledged collateral. Where applicable, the calculation takes into consideration contributory factors such as guarantees and the collateral's lien priority.



New lending (Retail)





Developing our brand...

"Boendeekonomi är jättekul!"



Nominations:







...2018: "The show must go on"

- But this time, everyone is invited. All 10 million people in Sweden



OVER 510,000 YOUTUBE VIEWS



Strong position & awareness

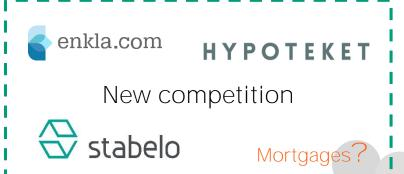
"Which companies offering mortgages do you know of?" (first mentioned)



SBAB is the 5th largest mortgage provider in Sweden, but the 2nd most recognised in Sweden and 1st - 3rd most recognised in the largest cities, supporting further growth



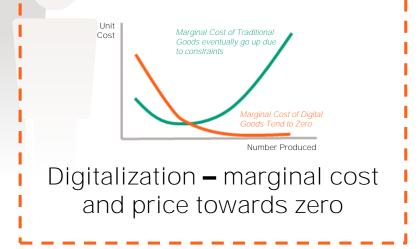
The market is changing





The full-service bank is disappearing

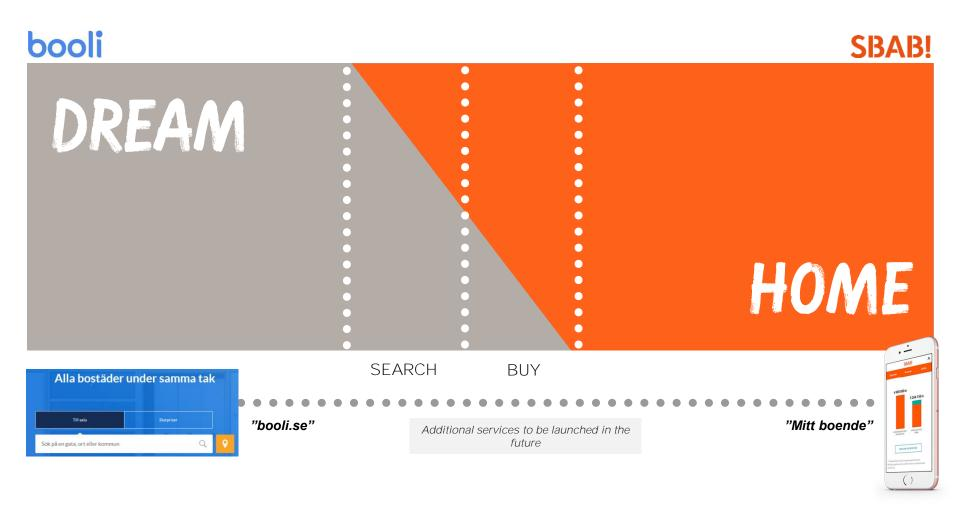
More than 60% of retail customers have more than one banking relationship according to SKI





The housing journey

- Content and services relating to housing and household finances





"Räntematchen"

- SBAB's new comparison service





15,452

No. of matches...

83%

...no. of matches won

5018 per year

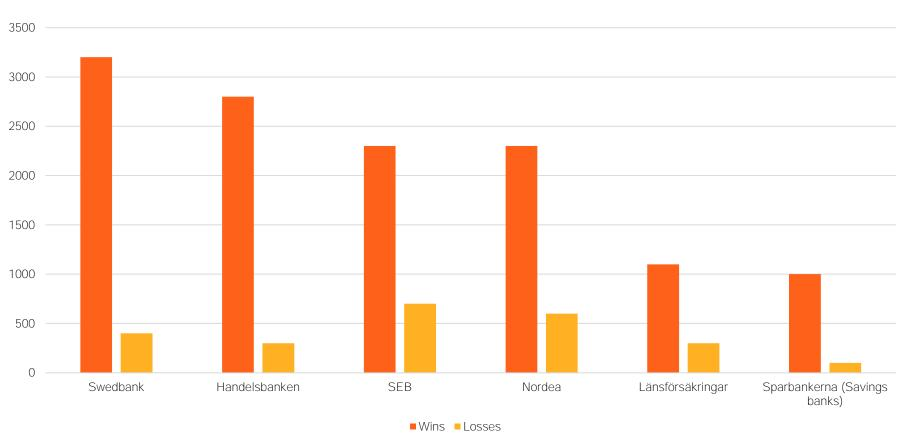
...what customers on average save on moving to SBAB



Match results



Number of matches, wins and losses





Sweden's best workplace

- Inclusive leadership and self-driven employees
- Value-driven and agile working approch
- Tempo, courage, determination, trial & error, innovation

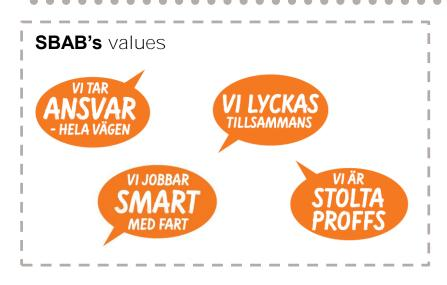


Sweden's Best Workplaces

SWEDEN

2018

SBAB IN 8TH PLACE IN GREAT PLACE TO WORK'S TOP 10 LIST OF SWEDEN'S BEST WORKPLACES IN 2018 (LARGER COMPANIES)

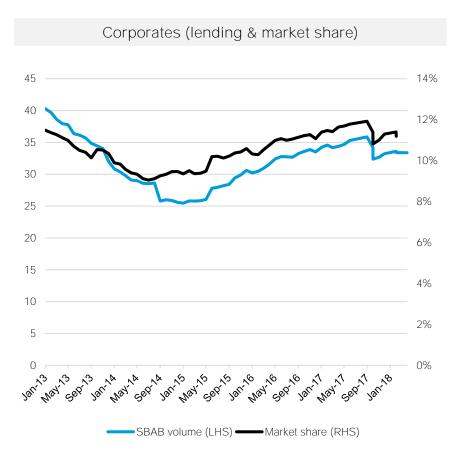






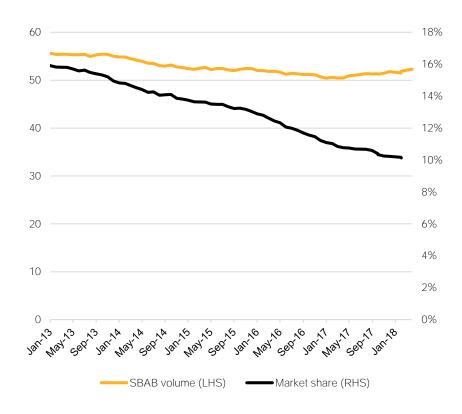
Corporates & TOA

33.4_{bn}



52.2

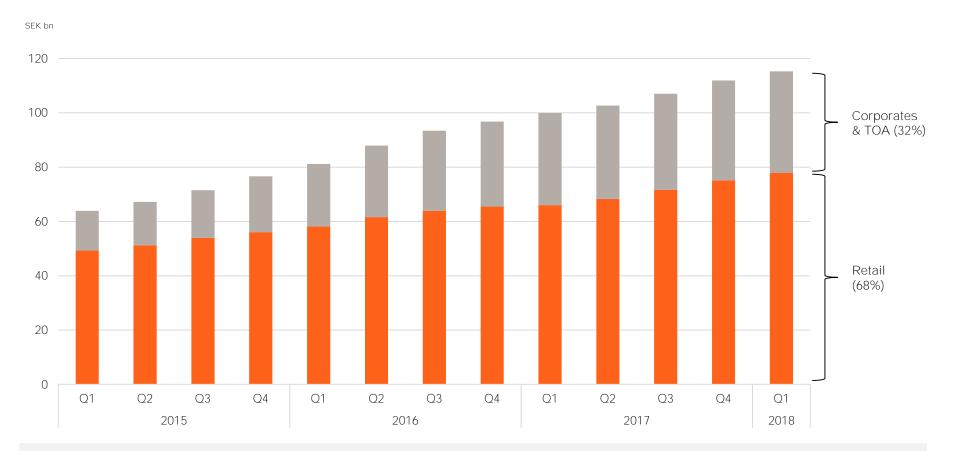






Deposit growth

- Deposit-to-loan ratio of 33.5% at 31 March 2018



Deposits has grown significantly over past years leading to reduced reliance on capital markets funding and adding to earnings stability



FINANCIAL DEVELOPMENT.

Continued strong development

(SEK mn)	2017	2016	A
NII	3,149	2,829	†
Costs	-959	-889	†
Loan losses	24	-18	\
Operating profit	2,228	2,011	†
Deposits (SEK bn)	111.9	96.8	†
Lending (SEK bn)	335.1	296.0	†
Deposit/lending, %	33.4%	32.7%	†
C/I ratio, %	30.3%	30.5%	+
RoE, %	12.5%	12.3%	†
CET1 capital ratio, %	32.2%	32.2%	\rightarrow

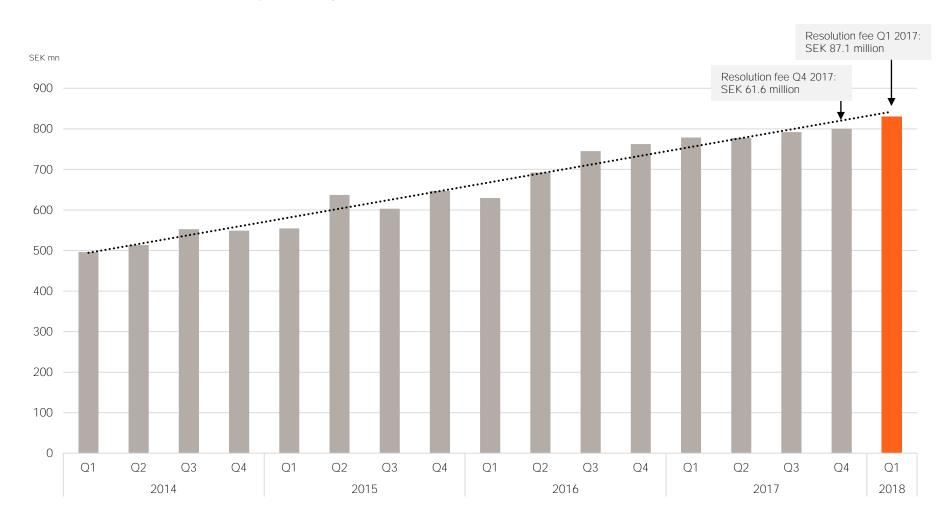
Q1 2018	Q1 2017	A
831	779	†
-242	232	†
10	6	↓
576	549	†
115.3	100.0	†
344.0	305.1	†
33.5%	32.8%	†
30.0%*	29.9%	†
13.0%	12.6%	†
31.1%	29.9%	†

*Return on equity "Q1 2018" adjusted for dividend 2017 of SEK 684 million



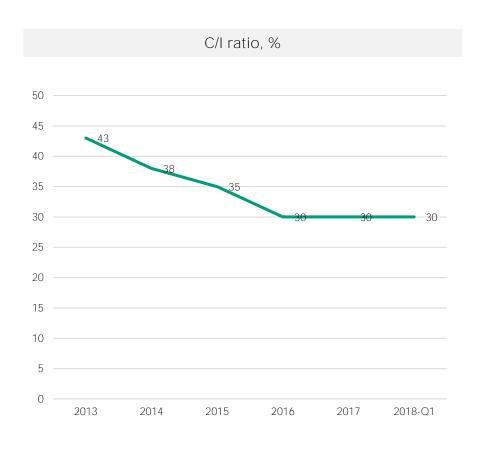
Net interest income QoQ

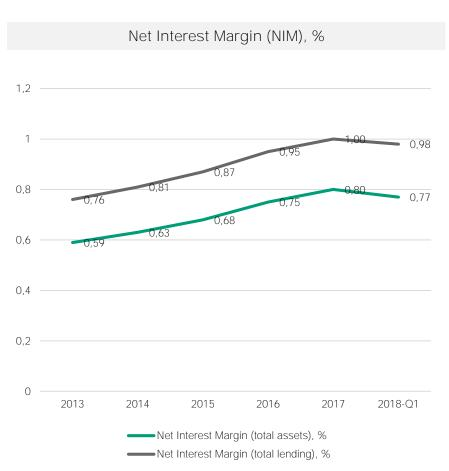
- Continued stability and growth





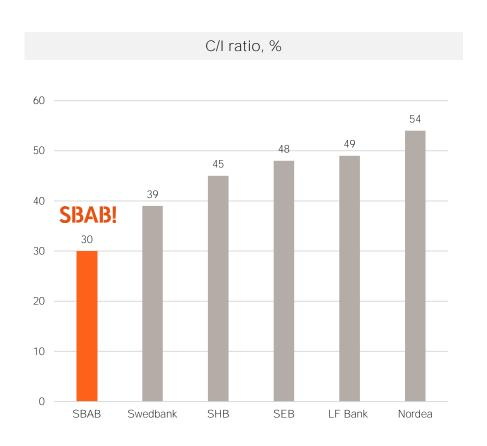
Competitive C/I ratio

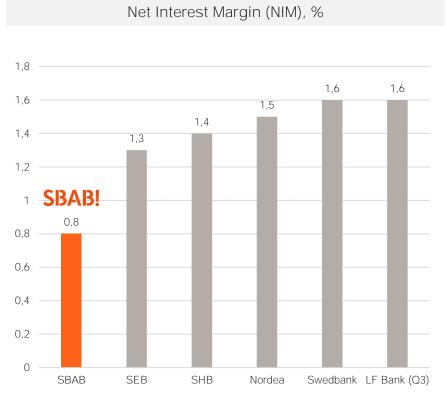






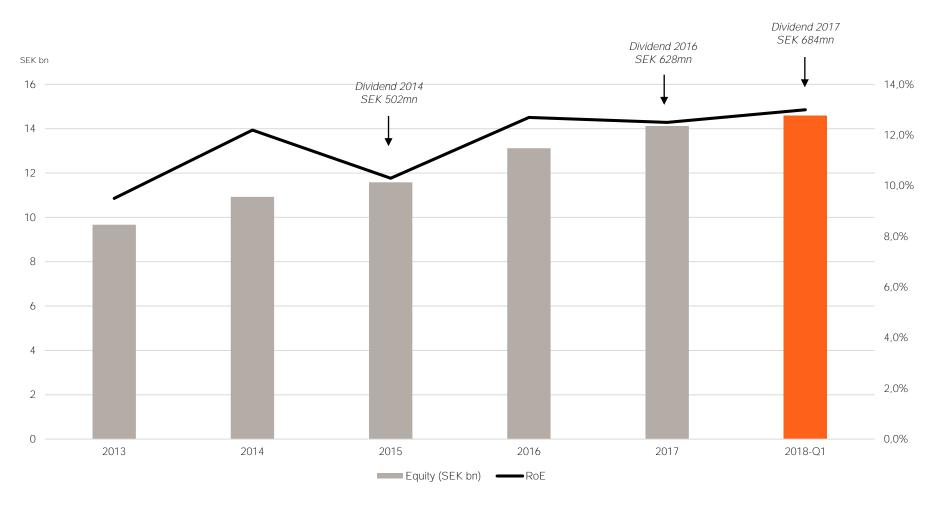
C/I ratio and NIM FY17 vs. peers







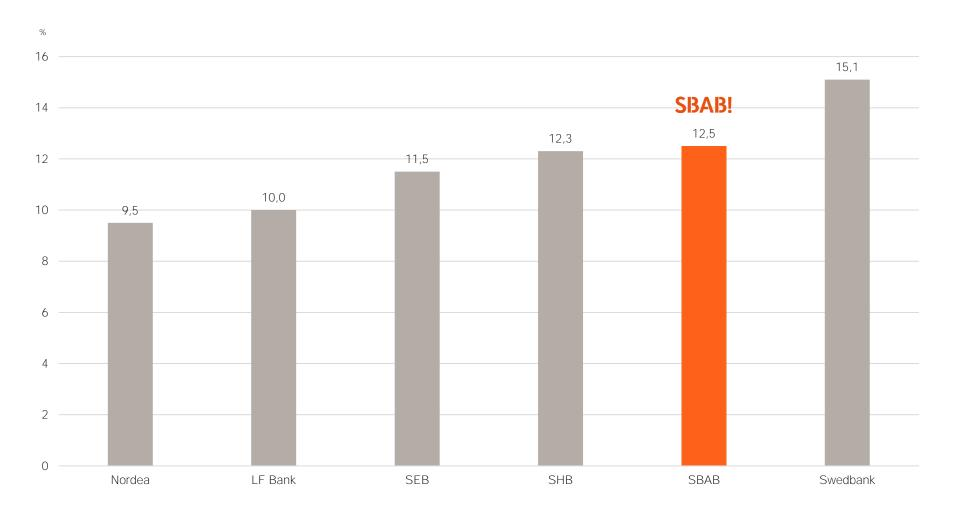
Equity and RoE



- Equity adjusted for additional Tier 1 securities and value changes in financial assets recognised in equity.
- Return on equity calculated as earnings after tax in relation to average equity, after adjustment for additional Tier 1 securities and value changes in financial assets recognised in equity.
- Return on equity 2018-Q1 adjusted for dividend 2017 of SEK 684 million.

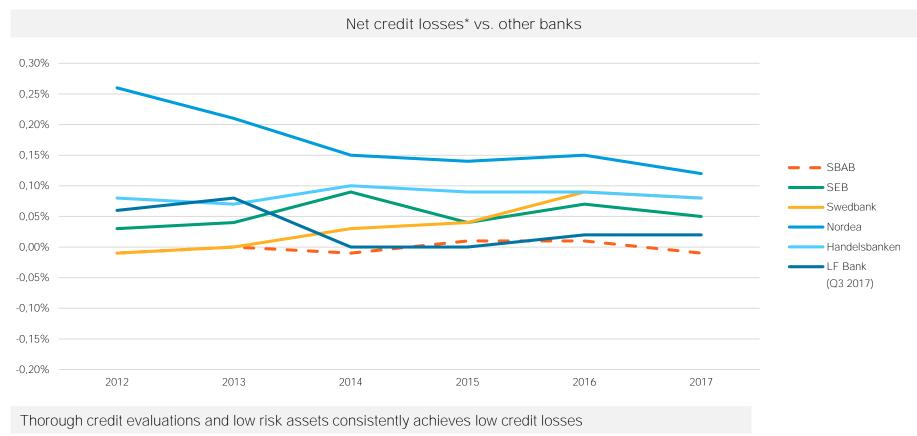


RoE FY17 vs. peers





Credit losses vs. peers (2017)

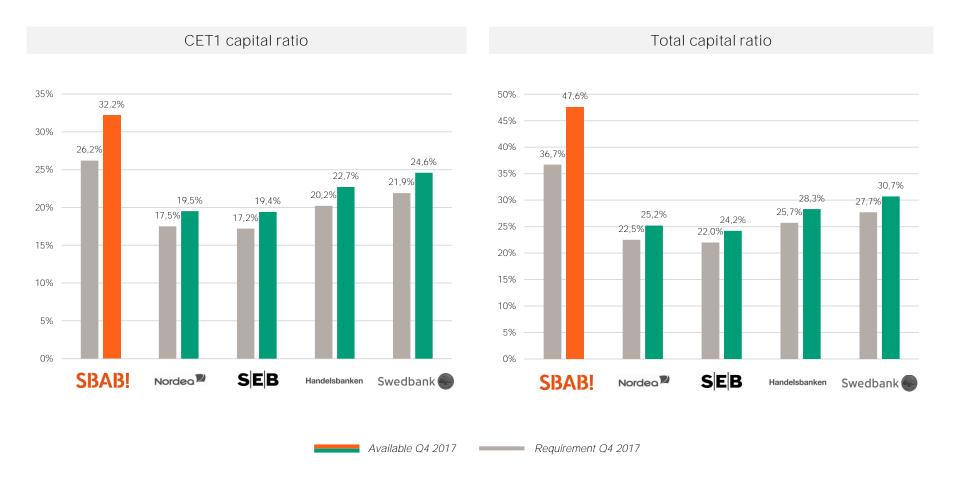


^{*} As reported by each bank, definition of credit losses/impairments may vary between banks



Strong capital buffers

- SBAB well above requirements





Capital requirements (1/2)

- Proposed change from the Swedish FSA
- On 28-Mar-2018, Finansinspektionen ("FI") proposed to change the method it uses to apply the 25% risk weight floor for Swedish mortgages currently captured through Pillar 2 by replacing it with a capital requirement within the framework of Article 458 of CRR
 - This moves the Swedish mortgage floor requirement currently captured in Pillar 2 to Pillar 1 through an increase in RWAs
- Banks with the <u>largest exposure to the Swedish residential mortgage market are the most impacted</u> by the change
- This increase in banks' RWAs, will be concomitant with a decrease of Swedish banks capital requirements (in percentage term) leaving their overall capital requirements (in SEKbn) unchanged
- This means that while Swedish banks' capital ratios will reduce, the buffers their demonstrate to their overall capital requirements in SEKbn will remain unchanged
- If implemented, <u>SBAB will revise capitalisation targets in accordance with the proposed change</u>

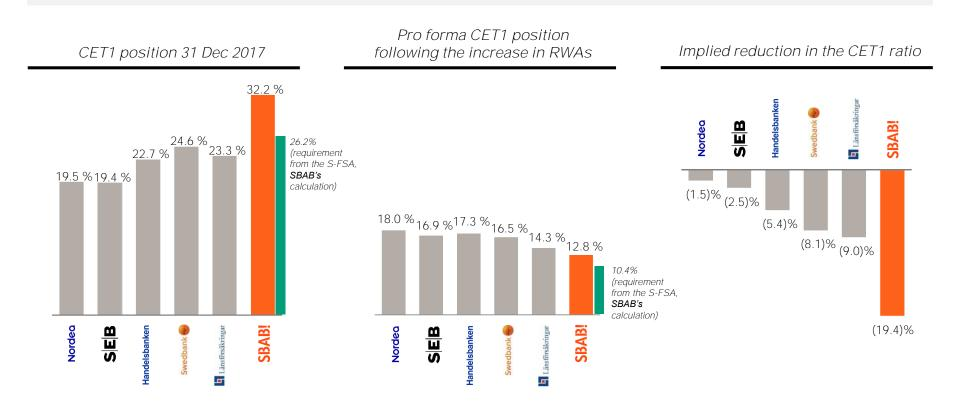


Capital requirements (2/2)

- Proposed change from the Swedish FSA

Impact on CET1 ratios

Banks with the largest exposure to the Swedish mortgage market are the most impacted (<u>although CET1 position in SEKbn stays unchanged</u>)



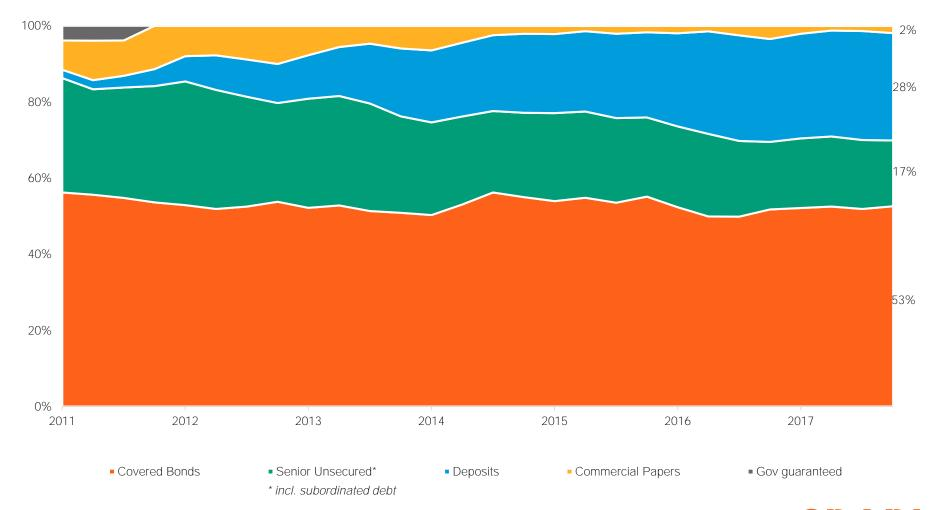




SBAB!

APPENDIX.

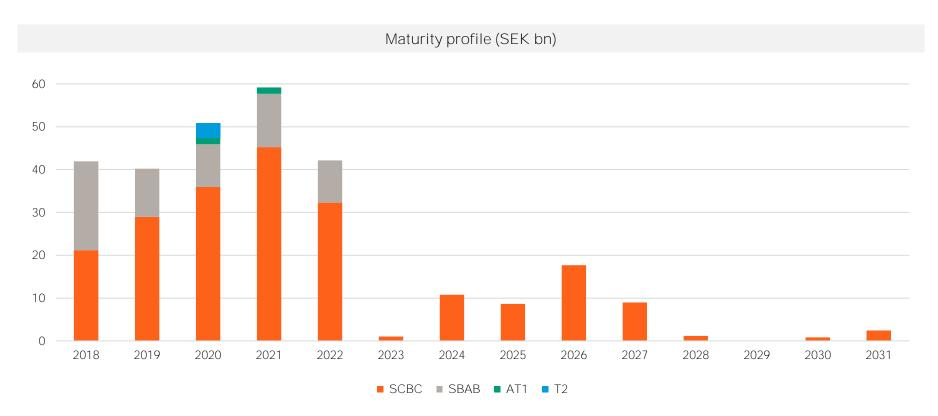
Development of funding sources





Maturity profile

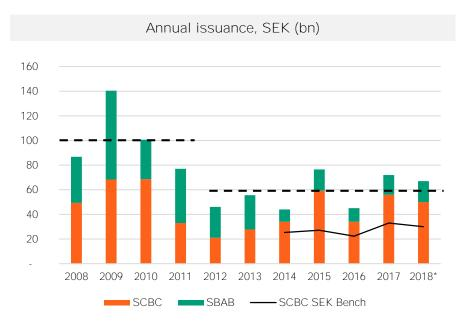
- Smooth funding profile reduces refinancing risk
- Extended maturity profile with successful benchmark issues in 2026 and 2027 segments
- Liquidity risk is being mitigated through buy-backs of maturing bonds

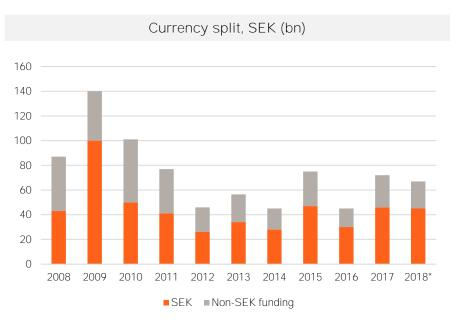




SBAB Group funding

- Moderate funding needs ahead
 - SBAB Group operates in a number of funding markets. A broad and efficiently diversified investor base is an important part of the Group's funding strategy
 - Long term funding volume for 2017 around SEK 70bn and for 2018 to SEK 60-70bn, of which a majority in SEK
 - Intermediate tenors to support duration

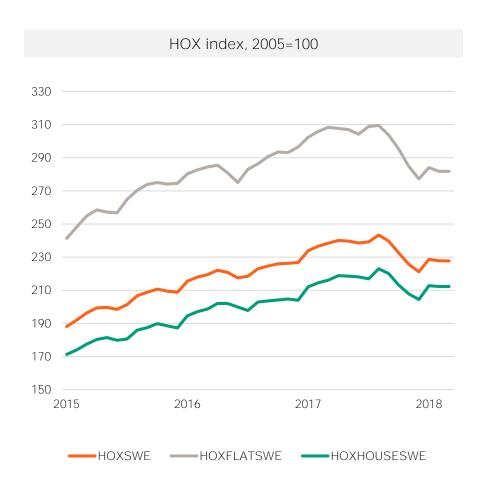




* Expected Issuance



House price performance



		Change since		
	Index (Mar 2018)	1m	3m	12m
Sweden (HOX)	228	0.0%	+3.0%	-4,5%
Flats, Sweden	282	0,0%	+1,7%	-8,6%
Stockholm	266	-0,1%	+1,7%	-10,3%
Gothenburg	322	-0,4%	+0,4%	-6,8%
Malmö	239	+0,3%	+1,4%	-5,6%
Houses, Sweden	212	0,0%	+3,8%	-1,8%
Stockholm	216	+0,4%	+1,9%	-6,7%
Gothenburg	217	-0,6%	+1,5%	-2,4%
Malmö	189	+0,5%	+5,8%	+0,7%



Disclaimer

This presentation does not constitute or form part of any offer or invitation to sell or issue, or any solicitation of any offer to purchase or subscribe for, any securities of SBAB Bank AB (publ) or its affiliates nor shall it or any part of it nor the fact of its distribution form the basis of, or be relied on in connection with, any contract or investment decision as it is provided for information purposes only and does not contain all of the information material to an investor.

Certain statements made in this presentation are forward looking statements. Such statements are based on current expectations and are subject to a number of risks and uncertainties that could cause actual results and performance to differ materially from any expected future results or performance, express or implied, by the forward looking statements. Factors that might cause forward looking statements to differ materially from actual results include, among other things, regulatory and economic factors. Neither SBAB Bank AB (publ) nor its affiliates assumes any responsibility to update any of the forward looking statements contained herein. Certain data in this presentation was obtained from various external data sources and neither SBAB Bank AB (publ) nor its affiliates has verified such data with independent sources. Accordingly, neither SBAB Bank AB (publ) nor its affiliates makes any representations as to the accuracy or completeness of that data.

No representation or warranty, express or implied, is made or given by or on behalf of SBAB Bank AB (publ) or its affiliates or their directors or employees or any other person as to the accuracy, completeness or fairness of the information or opinions contained in this presentation. Neither SBAB Bank AB (publ) nor its affiliates or any of their directors or employees nor any other person accepts any liability whatsoever for any loss howsoever arising from any use of this presentation or its contents or otherwise arising in connection therewith.

